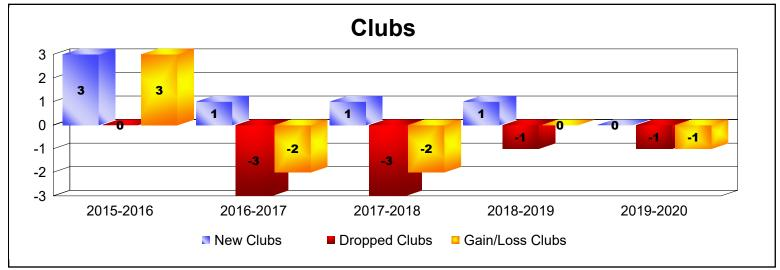
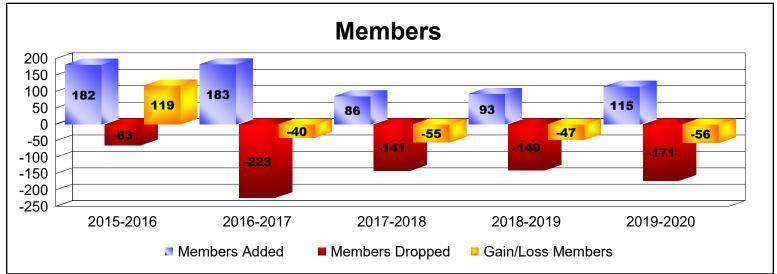
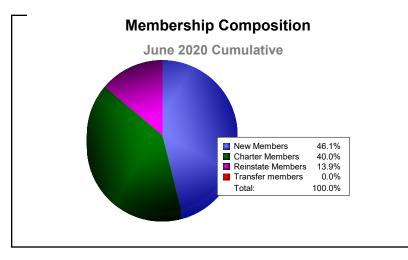
District D 5

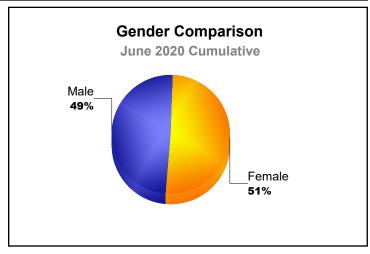
As of June 2020 Cumulative

Year	New Clubs	Dropped Clubs	Gain/ Loss Clubs	New Members	Charter Members	Reinstate Members	Transfer Members	Total Member Added	Total Members Dropped	Gain/ Loss Members
2015-2016	3	0	3	111	70	1	0	182	-63	119
2016-2017	1	-3	-2	113	57	11	2	183	-223	-40
2017-2018	1	-3	-2	55	23	5	3	86	-141	-55
2018-2019	1	-1	0	38	41	14	0	93	-140	-47
2019-2020	0	-1	-1	53	46	16	0	115	-171	-56
Average	1	-2	0	74	47	9	1	132	-148	-16









MBR0065 Page 1 of 1 7/7/2020 3:47:33AM